

# DULUX D 26 W/827 G24D-3

OSRAM DULUX D | CFLni, 2 tubes, with 2-pin base for CCG operation



- Offices, public buildings
- Shops
- Hotels, restaurants
- Industrial lighting

### **Product benefits**

- Very economical
- Good quality of light
- Very good luminous flux
- Long service life
- Improved maintenance

### **Product features**

- Short and compact pin-base lamp with double-turn tubes
- Average life: 10,000 h
- Color rendering index R<sub>a</sub>: 80...89
  Single-ended two-pin plug-in GX24d base





### **Technical data**

#### Electrical data

Nominal wattage	26 W
Rated lamp efficacy (standard condition)	69 lm/W
Rated wattage	26 W

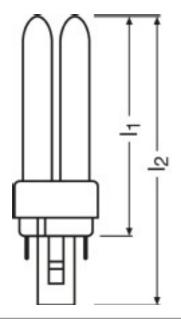
#### Light technical data

Color rendering index Ra	8089	
Rated luminous flux	1800 lm	
Luminous flux at 25 °C	1800 lm	
Light color	827	
Color temperature	2700 К	
Nominal luminous flux	1800 lm	
Light color as per EN 12464-1	LUMILUX INTERNA	
Rated LLMF at 2,000 h	0.85	
Rated LLMF at 4,000 h	0.78	
Rated LLMF at 6,000 h	0.72	
Rated LLMF at 8,000 h	0.68	
Luminance	5.5 cd/cm <sup>2</sup>	

#### **Dimensions & weight**

Tube diameter	12 mm
Length	172.0 mm
Length acc. to IEC standard	160 mm
Length with base excl. base pins/connection	149.00 mm





Product line drawing with letters

Base



24

Colors & materials

Lamp mercury content 1.	1.4 mg

#### Temperatures

Rated ambient temp.w.max.luminous flux 25.0 °C
--

#### Lifespan

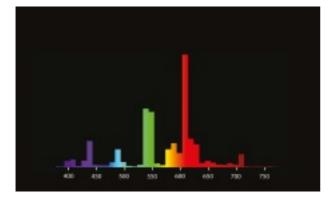
Service life	6500 h
Rated lamp survival factor at 2,000 h	0.99
Rated lamp survival factor at 4,000 h	0.94
Rated lamp survival factor at 6,000 h	0.84
Rated lamp survival factor at 8,000 h	0.69
Operation mode LLMF/LSF	50 Hz
Lifespan	10000 h <sup>1)</sup>

 $^{1)}$  With CCG/LLCG



#### Additional product data

Base (standard designation)	G24d-3
Appropriate disposal acc. to WEEE	Yes



Spectral power distribution

#### Capabilities

Suitable for indoor

Yes

#### Certificates & standards

EEI – Energy Label

В

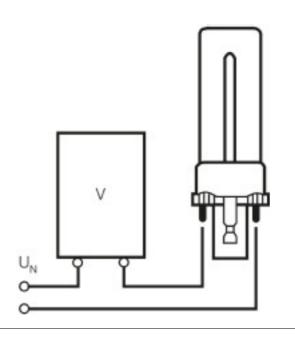


## **Equipment / Accessories**

Suitable for operation on conventional control gear

## Safety advice

In case of lamp breakage: www.osram.com/brokenlamp



Circuit diagram



## Logistical Data

Product code	Packaging unit (Pieces/Unit)	Dimensions (height x width x length)	Gross weight	Volume
4050300011912	Folding carton box 1	36 mm x 36 mm x 180 mm	63.00 g	0.23 dm³
4050300244228	Shipping carton box 10	96 mm x 193 mm x 192 mm	694.00 g	3.56 dm <sup>3</sup>



### Disclaimer

Subject to change without notice. Errors and omission excepted. Always make sure to use the most recent release.